# Make a bird feeder - taken from the Cheebies website


Scroll or swipe down to find out how to make a feast for the birds in your garden. There are three different bird feeders you can make with your grown-up. Take a look below, you might want to make all three!

#### **Apple Bird Feeder**

Image: RSPB

This make is easy and fun but you'll need a grown-up to core the apple for you.





#### Step 1

Thread the string through the hole in the apple.

#### Step 2

Make an 'X' with the sticks and tie them to the string so the apple sits on top.

#### Step 3


Make a pattern by pushing the seeds into the apple, then it's ready to hang up!

#### **Pine Cone Feeder**

Image: RSPB

Have some warm, soapy water ready once you finish as the mix can be messy!





# Step 1

Mush together the seeds, lard, cheese and raisins in a mixing bowl.

### Step 2


Tie a string to your pine cone then cover it with the mix. Don't forget to fill the holes!

#### Step 3

Pop it in the fridge until set, then it's ready for the birds!

## **Fruit Hoops**





## Step 1

Ask a grown-up to cut cubes of apple and cheese.

### Step 2

Be very careful and ask a grown-up to help you thread fruit and cheese onto the wire like a necklace.

## Step 3

Make a hoop with the wire and tie it to some string. Ready!